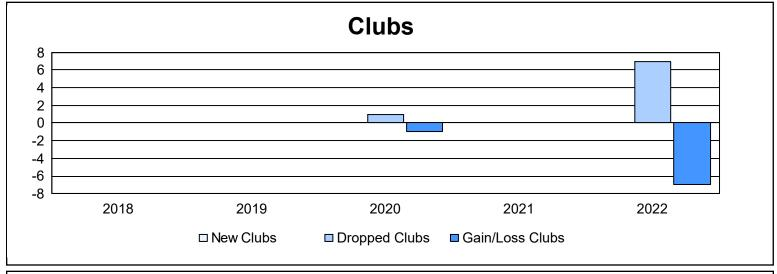
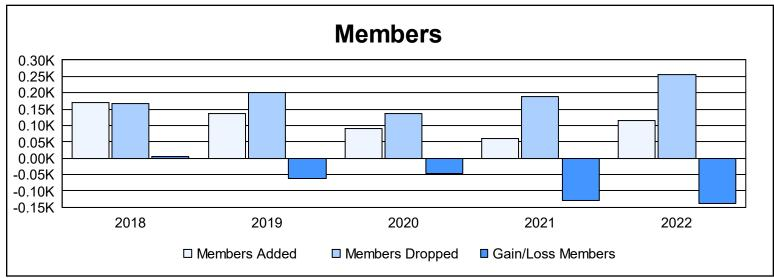
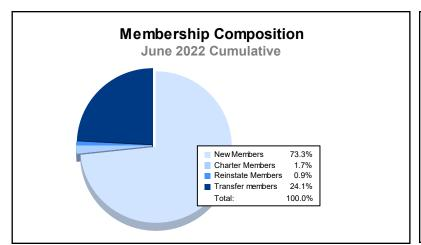
District 104 D

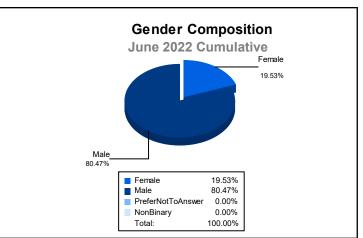
As of June 2022 Cumulative

Year	New Clubs	Dropped Clubs	Gain/ Loss Clubs	New Members	Charter Members	Reinstate Members	Transfer Members	Total Member Added	Total Members Dropped	Gain/ Loss Members
2017-2018	0	0	0	105	4	2	60	171	167	4
2018-2019	0	0	0	100	0	2	35	137	200	-63
2019-2020	0	1	-1	86	1	3	0	90	137	-47
2020-2021	0	0	0	55	0	2	3	60	189	-129
2021-2022	0	7	-7	85	2	1	28	116	255	-139
Average	0	2	-2	86	1	2	25	115	190	-75









MBR0065 Page 2 of 2 1/10/2023 2:32:37AM